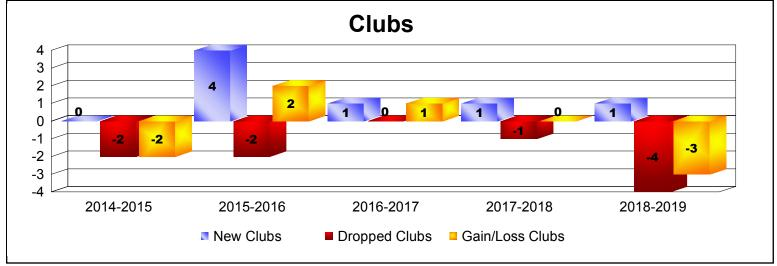
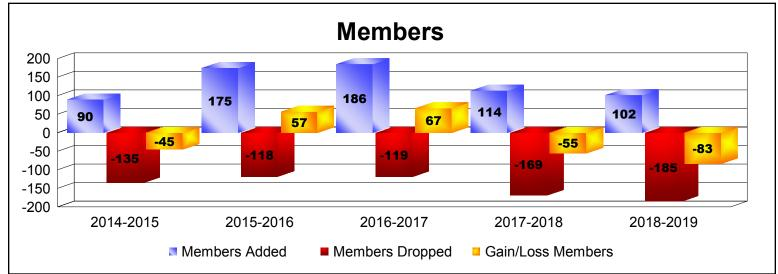
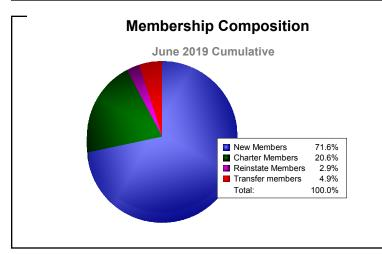
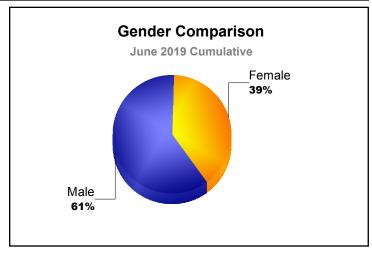
District O 5 As of June 2019 Cumulative

Year	New Clubs	Dropped Clubs	Gain/ Loss Clubs	New Members	Charter Members	Reinstate Members	Transfer Members	Total Member Added	Total Members Dropped	Gain/ Loss Members
2014-2015	0	-2	-2	76	4	8	2	90	-135	-45
2015-2016	4	-2	2	81	89	1	4	175	-118	57
2016-2017	1	0	1	163	21	1	1	186	-119	67
2017-2018	1	-1	0	78	28	2	6	114	-169	-55
2018-2019	1	-4	-3	73	21	3	5	102	-185	-83
Average	1	-2	0	94	33	3	4	133	-145	-12









MBR0065 Page 1 of 1 10/3/2019 3:11:50PM